


PROFESSIONAL MODULE SERIES

Model NO. 4 BURNER BQ1010P, BQ1010PSL, BQ1010BP, BQ1010BPSL, BQ1010PNG & BQ1010BPNG Model NO. 6 BURNER BQ1011P, BQ1011PSL, BQ1011BP, BQ1011BPSL, BQ1011PNG & BQ1011BPNG



Professional 6 Burner Premium BBQ Model No. BQ1011P & BQ1011PSL



Professional Bench Module Model No. BQ1014P



Professional Sink & Fridge Module Model No. BQ1013GFP

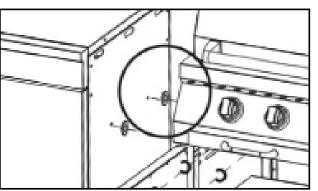
Professional Drawer Module Model No. BQ1021P

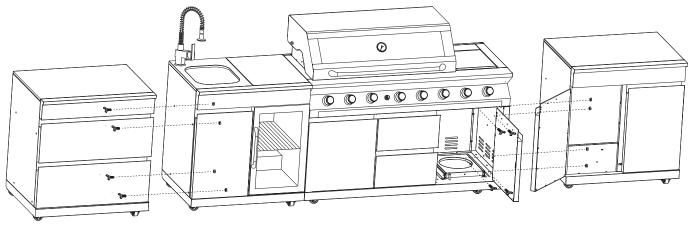


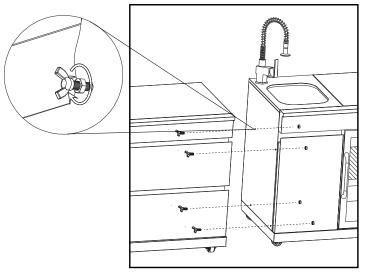
IMPORTANT: Remove all packing and transit protection before assembly. CAUTION: Ensure no packing material is left in BBQ before lighting.

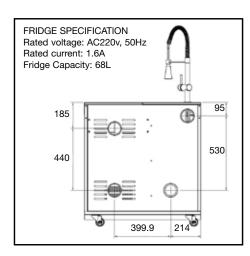
TOOLS REQUIRED Standard Phillips-head screw driver.

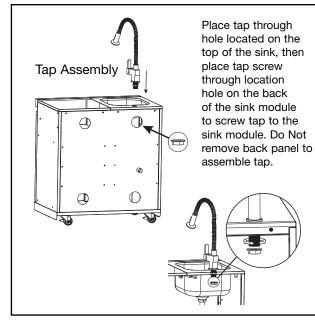
Use 4 screws, 4 washers and 4 nuts. Some cabinets may not need nuts as they may have captive nuts inside the panels to attach screws to.













For any queries or assistance call stomer Service (Australia Only)

1300 174 876

Hours of operation: Monday to Friday 8am - 5pm AEST

Do not return to place of purchase. Keep your purchase receipt, this will be required to make any claims under the 12 month warranty.

Before any work/modification is done on/to this product please refer to the link to the SDS for your personal protection requirements. https://sitro.com.au/support/sds/