











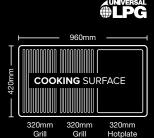
THE GASMATE GALAXY BLACK BBQ ALLOWS YOU TO CREATE YOUR OWN STUNNING OUTDOOR COOKING AND ENTERTAINING AREA. START WITH THE GALAXY BLACK 6 BURNER BBQ AND ADD THE GALAXY BLACK BBQ MODULES THAT YOU NEED. THE BBQ AND MODULES CAN BE ARRANGED IN ANY COMBINATION, TAILOR THEM TO SUIT YOUR OWN AREA OR BUDGET. YOU CAN EVEN ADD MORE MODULES LATER.

THE GASMATE GALAXY BLACK BBQ MODULES ARE EASY TO INSTALL AND COME FULLY ASSEMBLED. THEY FEATURE STYLISH INTEGRATED HANDLES AND BLACK GRANITE TOPS. THERE ARE A RANGE OF STAINLESS STEEL PROFESSIONAL RANGEHOODS AND BAR FRIDGES TO COMPLEMENT YOUR DESIGN.

## GALAXY BLACK BBQ FEATURES

- SUPPLIED FULLY ASSEMBLED
- #304 GRADE STAINLESS STEEL HOOD WITH GLASS VIEWING WINDOW
- TEMPERATURE GAUGE AND COOL TOUCH HANDLE
- CONVENIENT INTERNAL LIGHTS AND BLUE LED'S ABOVE CONTROL KNOBS
- ELECTRONIC IGNITION FOR EFFORTLESS LIGHTING
- ENAMEL COATED CAST IRON DRAINING PLATE AND GRILL
- CAST IRON BURNERS WITH INDIVIDUAL CONTROLS
- STAINLESS STEEL FLAME TAMER FOR CONTROLLED HEAT DISTRIBUTION
- CERAMIC REAR BURNER FOR HEALTHY ROTISSERIE COOKING WITH INTEGRATED HIGH OUTPUT SIDE BURNER
- COMPLETE WITH WARMING RACK

- CABINET FEATURES AMPLE STORAGE
- CONVENIENT SLIDE-OUT CYLINDER STORAGE
- LOCKING CASTORS
- AGA CERTIFIED TO AUSTRALIAN STANDARDS
- APPROVED FOR NATURAL GAS CONVERSION
- SUPPLIED WITH LPG HOSE AND REGULATOR (PROPANE MODELS ONLY)



### GALAXY BLACK 6 BURNER BBQ

MODEL NO:	BQ1090BL
MAIN BURNER OUTPUT:	6 x 12MJ/h
SIDE BURNER OUTPUT:	1 x 15MJ/h
REAR BURNER OUTPUT:	1 x 13MJ/h
COMBINED OUTPUT:	100MJ/h
COOKING SURFACE FINISH:	ENAMEL COATED CAST IRON
COOKING SURFACE:	PLATE - 320 x 420mm GRILL - 320 x 420mm x 2
TOTAL COOKING AREA:	960 x 420mm
OVERALL DIMENSION:	1470 x 685 x 1200mm

### GALAXY BLACK 6 BURNER BBQ NATURAL GAS

MODEL NO:	BQ1090BLNG
MAIN BURNER OUTPUT:	6 x 14MJ/h
SIDE BURNER OUTPUT:	1 x 14MJ/h
REAR BURNER OUTPUT:	1 x 14MJ/h
COMBINED OUTPUT:	112MJ/h
COOKING SURFACE FINISH:	ENAMEL COATED CAST IRON
COOKING SURFACE:	PLATE - 320 x 420mm GRILL - 320 x 420mm x 2
TOTAL COOKING AREA:	960 x 420mm
OVERALL DIMENSION:	1470 x 685 x 1200mm



### **GALAXY BLACK BBQ MODULES**

- STYLISH BLACK POWDER COATED MODULES WITH PREMIUM GRANITE TOP AND #304 **GRADE STAINLESS STEEL FASCIA**
- STYLISH INTEGRATED HANDLES
- LOCKING CASTORS
- SUPPLIED FULLY ASSEMBLED

## **GALAXY BLACK**SINK, BIN AND STORAGE MODULE

MODEL NO:	BQ1091BL
SINK	STAINLESS STEEL
TAP	WELS APPROVED HOT AND COLD TAP
BIN	INCLUDED UNDER SINK
DIMENSION: (WxDxH)	830 x 685 x 900mm

## **GALAXY BLACK**STORAGE MODULE

MODEL NO:	BQ1092BL
DOORS	2
SHELVES	3 CONVENIENT SHELVES
DIMENSION: (WxDxH)	830 x 685 x 900mm

## **GALAXY BLACK**3 DRAWER MODULE

MODEL NO:	BBQ1093BL
DRAWERS	3 LARGE CAPACITY
DIMENSION: (WxDxH)	830 x 685 x 900mm

REFER TO PAGES 47 FOR INSTALLATION AND DIMENSIONS







RUST PROTECTION









GASMATE GALAXY BLACK MODULES, THE POSSIBILITIES ARE ENDLESS!









# GALAXY BLACK FRIDGE TOPS





RUST PROTECTION

FULLY ASSEMBLE

ADD A GASMATE PREMIUM BAR FRIDGE (PREMIUM DUAL ZONE, PREMIUM 2 DOOR OR PREMIUM 1 DOOR, SEE PAGES 26-28 FOR DETAILS) TO YOUR OUTDOOR ENTERTAINING AREA AND USE THE SPECIAL GASMATE FRIDGE TOP TO INTEGRATE THE FRIDGE SEAMLESSLY INTO YOUR OUTDOOR KITCHEN. STAINLESS STEEL FASCIA AND GRANITE TOP MATCH THE GALAXY OUTDOOR KITCHEN PERFECTLY.



#### GALAXY BLACK PREMIUM 1 DOOR BAR FRIDGE TOP

MODEL NO:

BQ1197

SUITS GASMATE PREMIUM 1 DOOR BAR FRIDGE – MODEL NO. GMF119G

DIMENSION: (WxD)

503 x 685mm



### GALAXY BLACK PREMIUM 2 DOOR BAR FRIDGE TOP

MODEL NO:

BQ1198

SUITS GASMATE PREMIUM 2 DOOR BAR FRIDGE – MODEL NO. GMF229G AND GASMATE DUAL ZONE PREMIUM BAR FRIDGE – MODEL NO. GMF200G

DIMENSION: (WxD)

903 x 685mm









THE GASMATE GALAXY STAINLESS STEEL BBQ ALLOWS YOU TO CREATE YOUR OWN STUNNING OUTDOOR COOKING AND ENTERTAINING AREA. START WITH THE GALAXY 6 BURNER BBQ AND ADD THE GALAXY BBQ MODULES THAT YOU NEED. THE BBQ AND MODULES CAN BE ARRANGED IN ANY COMBINATION, TAILOR THEM TO SUIT YOUR OWN AREA OR BUDGET. YOU CAN EVEN ADD MORE MODULES LATER.

THE GASMATE GALAXY BBQ MODULES ARE EASY TO INSTALL AND COME FULLY ASSEMBLED. THEY FEATURE STYLISH INTEGRATED HANDLES AND BLACK GRANITE TOPS. THERE ARE A RANGE OF STAINLESS STEEL PROFESSIONAL RANGEHOODS AND BAR FRIDGES TO COMPLEMENT YOUR DESIGN.

# GALAXY STAINLESS STEEL BBQ FEATURES

- #304 GRADE STAINLESS STEEL WITH PREMIUM RUST PROTECTION
- SUPPLIED FULLY ASSEMBLED
- #304 GRADE STAINLESS STEEL HOOD WITH GLASS VIEWING WINDOW
- TEMPERATURE GAUGE AND COOL TOUCH HANDLE
- CONVENIENT INTERNAL LIGHTS AND BLUE LED'S ABOVE CONTROL KNOBS
- ELECTRONIC IGNITION FOR EFFORTLESS LIGHTING
- ENAMEL COATED CAST IRON DRAINING PLATE AND GRILL
- CAST IRON BURNERS WITH INDIVIDUAL CONTROLS
- STAINLESS STEEL FLAME TAMERS FOR CONTROLLED HEAT DISTRIBUTION

- CERAMIC REAR BURNER FOR HEALTHY ROTISSERIE COOKING WITH INTEGRATED HIGH OUTPUT SIDE BURNER
- COMPLETE WITH STAINLESS STEEL WARMING RACK
- CABINET FEATURES AMPLE STORAGE
- CONVENIENT SLIDE-OUT CYLINDER STORAGE
- LOCKING CASTORS
- AGA CERTIFIED TO AUSTRALIAN STANDARDS
- APPROVED FOR NATURAL GAS CONVERSION
- SUPPLIED WITH LPG HOSE AND REGULATOR (PROPANE MODELS ONLY)









ELECTRONIC



EMPERATURI GAUGE



HIGH HEA



GAS CERTIFIED TO AUSTRALIAN STANDARDS



FULLY ASSEMBLED



#### GALAXY STAINLESS STEEL 6 BURNER BBQ


MODEL NO:	BQ1090
MAIN BURNER OUTPUT:	6 x 12MJ/h
SIDE BURNER OUTPUT:	1 x 15MJ/h
REAR BURNER OUTPUT:	1 x 13MJ/h
COMBINED OUTPUT:	100MJ/h
COOKING SURFACE FINISH:	ENAMEL COATED CAST IRON
COOKING SURFACE:	PLATE - 320 x 420mm GRILL - 320 x 420mm x 2
TOTAL COOKING AREA:	960 x 420mm
OVERALL DIMENSION:	1470 x 685 x 1200mm

### GALAXY STAINLESS STEEL 6 BURNER BBQ NATURAL GAS


MODEL NO:	BQ1090NG
MAIN BURNER OUTPUT:	6 x 14MJ/h
SIDE BURNER OUTPUT:	1 x 14MJ/h
REAR BURNER OUTPUT:	1 x 14MJ/h
COMBINED OUTPUT:	112MJ/h
COOKING SURFACE FINISH:	ENAMEL COATED CAST IRON
COOKING SURFACE:	PLATE - 320 x 420mm GRILL - 320 x 420mm x 2
TOTAL COOKING AREA:	960 x 420mm
OVERALL DIMENSION: (WxDxH)	1470 x 685 x 1200mm

## COOKING SYSTEM

THE ANGLED SELF-DRAINING
SYSTEM INCORPORATED INTO
THE EASY TO CLEAN HEAVY
DUTY COOKING SURFACES
ALLOWS COOKING FATS AND
OILS TO RUN EASILY INTO THE
DRAINAGE CHANNEL THAT IS
AT THE FRONT OF THE BBQ.











# GALAXY STAINLESS STEEL BBQ MODULES

- PREMIUM #304 GRADE STAINLESS STEEL CABINET WITH GRANITE TOP AND STAINLESS STEEL FASCIA
- STYLISH INTEGRATED HANDLES
- LOCKING CASTORS
- SUPPLIED FULLY ASSEMBLED

## **GALAXY** SINK, BIN AND STORAGE MODULE

MODEL NO:	BQ1191
SINK	STAINLESS STEEL
TAP	WELS APPROVED HOT AND COLD TAP
BIN	INCLUDED UNDER SINK
DIMENSION: (WxDxH)	830 x 685 x 900mm



MODEL NO:	BQ1192
DOORS	2
SHELVES	3 CONVENIENT SHELVES
DIMENSION: (WxDxH)	830 x 685 x 900mm



MODEL NO:	BQ1193
DRAWERS	3 LARGE CAPACITY
DIMENSION: (WxDxH)	830 x 685 x 900mm





RUST PROTECTION









**REFER TO PAGES 47 FOR INSTALLATION AND DIMENSIONS** 











GASMATE GALAXY STAINLESS STEEL MODULES, THE POSSIBILITIES ARE ENDLESS!

# GALAXY STAINLESS STEEL FRIDGE TOPS





RUST PROTECTION FULLY ASSEMBLED

ADD A GASMATE BAR FRIDGE TO YOUR OUTDOOR ENTERTAINING AREA AND USE THE SPECIAL GASMATE FRIDGE TOP TO INTEGRATE THE FRIDGE SEAMLESSLY INTO YOUR OUTDOOR KITCHEN. STAINLESS STEEL FASCIA AND GRANITE TOP MATCH THE GALAXY OUTDOOR KITCHEN PERFECTLY.



#### PREMIUM 1 DOOR BAR FRIDGE TOP

MODEL NO:

**BQ1197** 

SUITS GASMATE PREMIUM 1 DOOR BAR FRIDGE – MODEL NO. GMF119G



#### PREMIUM 2 DOOR BAR FRIDGE TOP

MODEL NO:

**BQ1198** 

SUITS GASMATE PREMIUM 2 DOOR BAR FRIDGE – MODEL NO. GMF229G AND GASMATE DUAL ZONE PREMIUM BAR FRIDGE – MODEL NO. GMF200G

#### STANDARD 1 DOOR BAR FRIDGE TOP

MODEL NO:

BQ1194

SUITS GASMATE STANDARD 1 DOOR BAR FRIDGE – MODEL NO. GMF118H



MODEL NO:

BQ1195

SUITS GASMATE STANDARD 2 DOOR BAR FRIDGE – MODEL NO. GMF228H



SPECIAL TOP FOR GASMATE PREMIUM OR STANDARD 1 DOOR BAR FRIDGE.

INTEGRATES THE FRIDGE INTO YOUR OUTDOOR KITCHEN PERFECTLY.

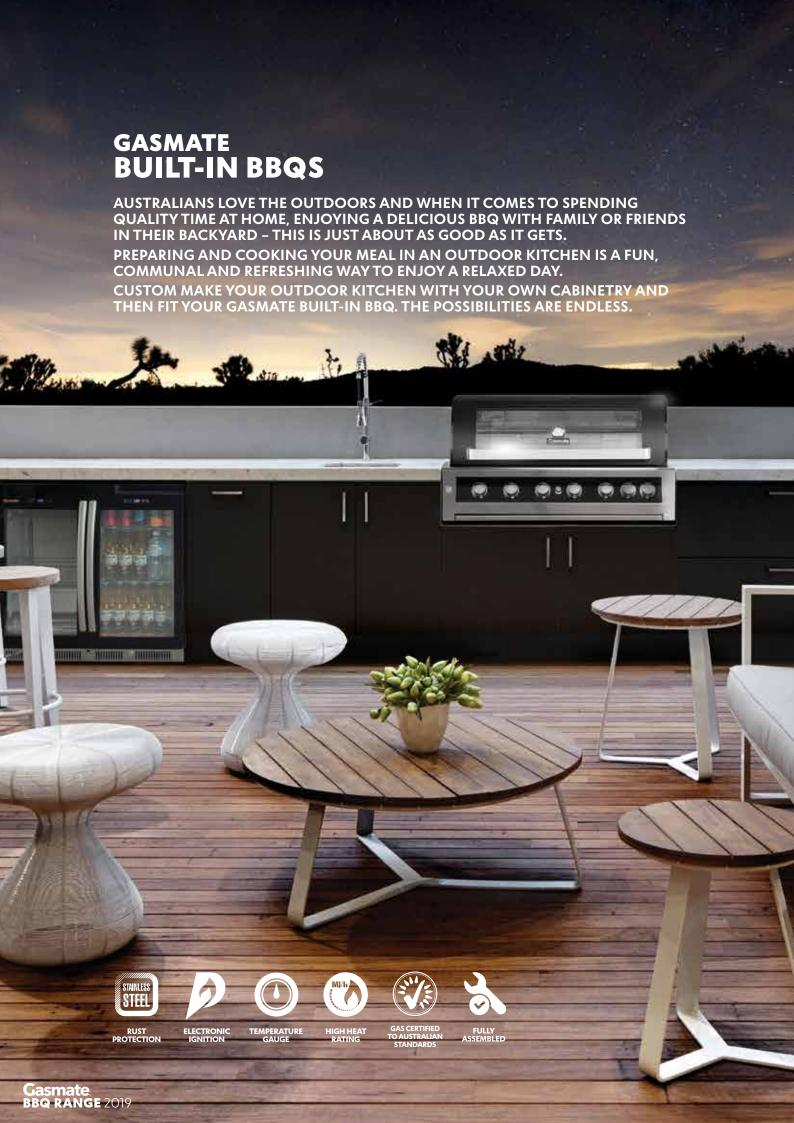


**INFILL PANELS** EASILY ATTACH THE INFILL PANELS TO THE REAR OF THE GALAXY BBQ AND MODULAR UNITS TO PROVIDE SPACE FOR VENTILATION, HOOD CLEARANCE AND PREVENTION OF ITEMS FALLING BEHIND THE FINAL OUTDOOR KITCHEN DESIGN.



GALAXY RE	AR BBQ, FRIDGE ANI	O MODULE IN-FIL	L PANELS
BBQ	MODEL NO. BQ1022IP:	304 STAINLESS STEEL	1475 x 100MM
MODULES	MODEL NO. <b>BQ1023/4/5IP:</b>	304 STAINLESS STEEL	830 x 100MM
118 LITRE FRIDGE	MODEL NO. BQ1094IP:	304 STAINLESS STEEL	475 x 100MM
228 LITRE FRIDGE	MODEL NO. BQ1095IP:	304 STAINLESS STEEL	900 x 100MM









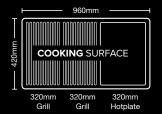
### COOKING SYSTEM

THE ANGLED SELFDRAINING SYSTEM
INCORPORATED INTO THE
EASY TO CLEAN HEAVY
DUTY COOKING SURFACES
ALLOWS COOKING FATS
AND OILS TO RUN EASILY
INTO THE DRAINAGE
CHANNEL THAT IS AT THE
FRONT OF THE BBQ.

# GALAXY BLACK CLASSIC BUILT-IN BBQ FEATURES

- SUPPLIED FULLY ASSEMBLED
- #304 GRADE BLACK STAINLESS STEEL HOOD WITH GLASS VIEWING WINDOW
- TEMPERATURE GAUGE AND COOL TOUCH HANDLE
- CONVENIENT INTERNAL LIGHTS AND BLUE LED'S ABOVE CONTROL KNOBS
- ELECTRONIC IGNITION FOR EFFORTLESS LIGHTING
- ENAMEL COATED CAST IRON PLATE AND GRILL
- CAST IRON BURNERS WITH INDIVIDUAL CONTROLS
- STAINLESS STEEL FLAME TAMER FOR CONTROLLED HEAT DISTRIBUTION

- CERAMIC REAR BURNER FOR HEALTHY ROTISSERIE COOKING
- COMPLETE WITH WARMING RACK
- AGA CERTIFIED TO AUSTRALIAN STANDARDS
- APPROVED FOR NATURAL GAS CONVERSION
- SUPPLIED WITH LPG HOSE AND REGULATOR (PROPANE MODELS ONLY)



### GALAXY BLACK CLASSIC 6 BURNER BUILT-IN BBQ

MODEL NO:	BQ1190BLB
MAIN BURNER OUTPUT:	6 x 12MJ/h
REAR BURNER OUTPUT:	1 x 13MJ/h
COMBINED OUTPUT:	85MJ/h
COOKING SURFACE FINISH:	ENAMEL COATED CAST IRON
COOKING SURFACE:	PLATE - 320 x 420mm GRILL - 320 x 420mm x 2
TOTAL COOKING AREA:	960 x 420mm
OVERALL DIMENSION: (WxDxH)	1110 x 580 x 550mm

### GALAXY BLACK CLASSIC 6 BURNER BUILT-IN BBQ NATURAL GAS

MODEL NO:	BQ1190BLBNG
MAIN BURNER OUTPUT:	6 x 14MJ/h
REAR BURNER OUTPUT:	1 x 14MJ/h
COMBINED OUTPUT:	98MJ/h
COOKING SURFACE FINISH:	ENAMEL COATED CAST IRON
COOKING SURFACE:	PLATE - 320 x 420mm GRILL - 320 x 420mm x 2
TOTAL COOKING AREA:	960 x 420mm
OVERALL DIMENSION: (WxDxH)	1110 x 580 x 550mm

REFER TO PAGES 47 FOR INSTALLATION AND DIMENSIONS



#### Available from

Gasmate® is a registered trademark of Sitro Group Australia Pty Ltd 33-35 Lionel Road, Mount Waverley Victoria, Australia 3149 Tel. 1300 1 SITRO (1300 174 876) Fax. 1300 474 876

> www.gasmate.com.au Email. sales@sitro.com.au



KEEP UP TO DATE WITH TIPS, PROMOTIONS AND NEWS! LIKE US ON .... FACEBOOK & INSTAGRAM www.facebook.com/GasmateAustralia www.lnstagram.com/Gasmate

ALL IMAGES ARE FOR REFERENCE ONLY. DUE TO PRODUCT DEVELOPMENT, PRODUCT AND IMAGES MAY DIFFER.